# KEY-PLY






We bring Architects Imagination to Life

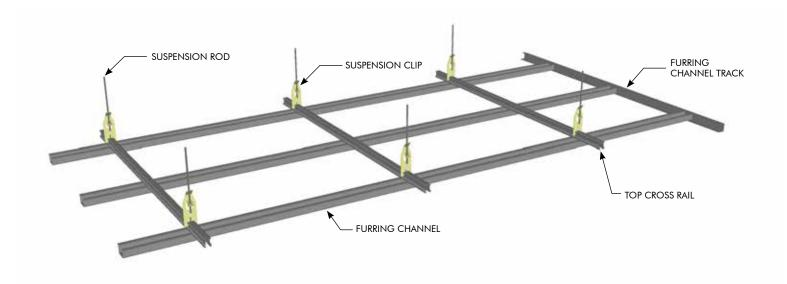
www.KeystoneLinings.com.au

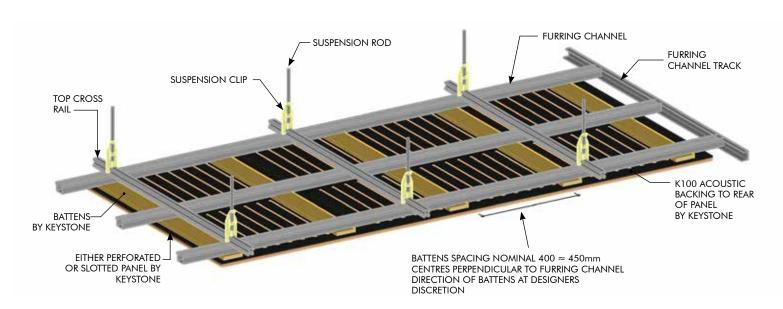


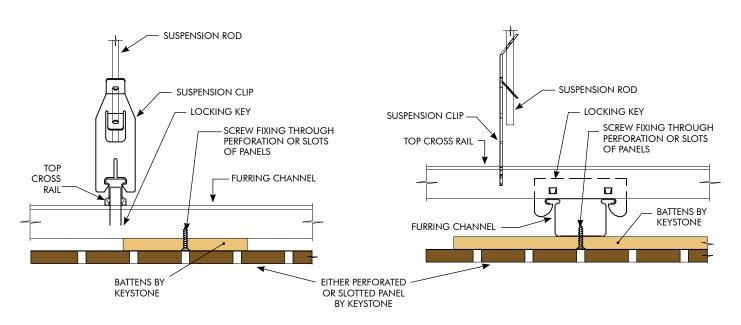


## KEY-PLY INSTALLATION GUIDE - CEILING



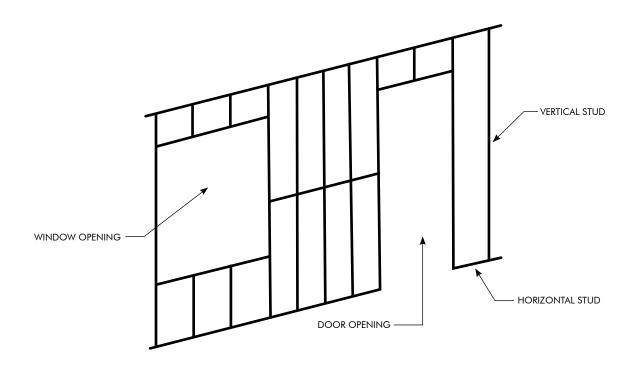


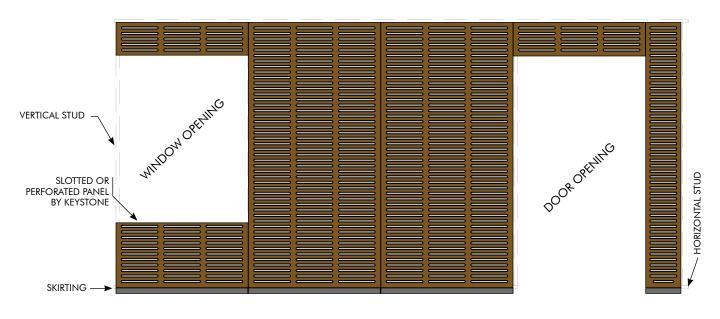


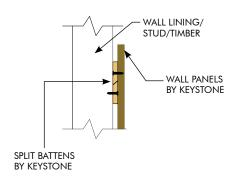


## KEY-PLY INSTALLATION GUIDE - WALLS

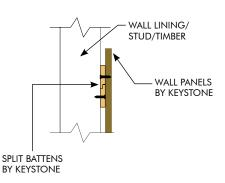




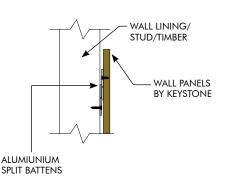




BATTENS TYPE 12M 12MM MDF BATTENS MITRED



BATTENS TYPE 12R 12MM MDF BATTENS REBATED




BATTENS SLIM LINE ALUMINIUM SPLIT BATTENS



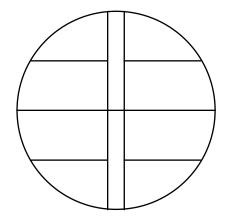
### KEY-PLY

PANEL LAYOUT OPTIONS - CEILING AND WALL

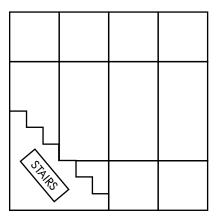




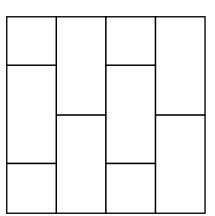
SHAPED PANELS LAYOUT



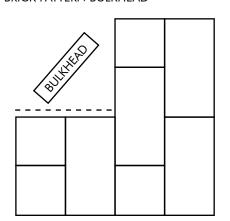
STANDARD VERTICAL LAYOUT



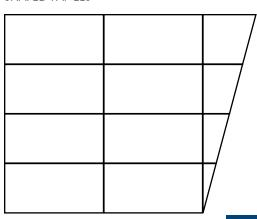
STANDARD VERTICAL BRICK PATTERN



STANDARD VERTICAL BRICK PATTERN BULKHEAD



STANDARD HORIZONTAL LAYOUT - SHAPED PANELS





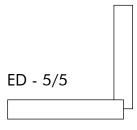
## KEY-PLY EDGE DETAIL AND JOINT OPTIONS

ED - 10/S ED - 15/S


ED - 3/45NM ED - 5/45NM

- Express Joint Detail Square edge
- 50MM X 0.7MM Black Laminate Strips

- 45<sup>o</sup> Negative Mitre Detail



- 5mm Birds Beak Detail



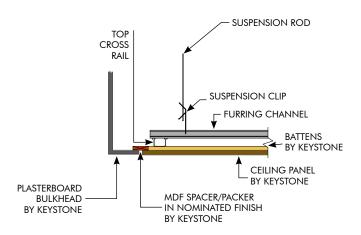
- Aluminium Joint Detail



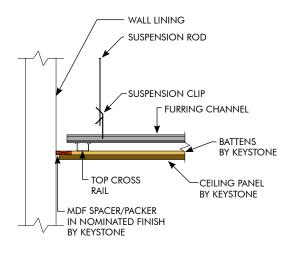
- 45<sup>o</sup> Arris Joint Detail

### KEY-PLY JUNCTION OPTIONS - CEILING

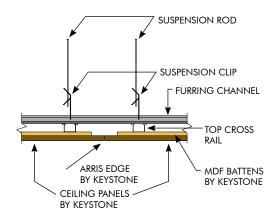




### PLASTERBOARD & CEILING PANEL JUNCTION



CEILING PANEL AT WALL JUNCTION (TYPE 1)
MDF SPACER/PACKER

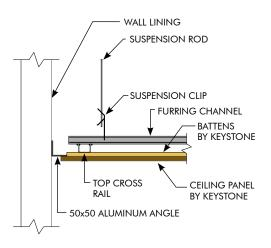


SUSPENSION ROD

SUSPENSION CLIP
FURRING CHANNEL
TOP CROSS
RAIL

MDF BATTENS
BY KEYSTONE
CEILING PANELS
BY KEYSTONE

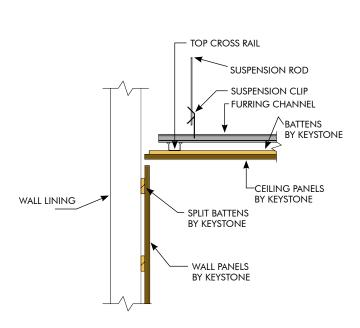
**EXPRESS JOINT DETAIL** 



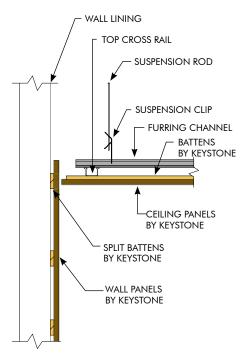
CEILING PANEL AT WALL JUNCTION (TYPE 2)
ALUMINUM ANGLE

## KEY-PLY JUNCTION OPTIONS - WALLS

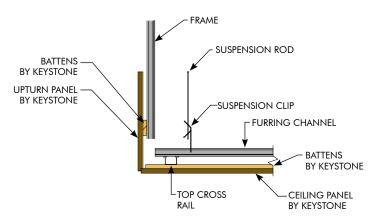




CEILING PANEL AT WALL JUNCTION (TYPE 4)



CEILING PANEL AT WALL JUNCTION (TYPE 3)

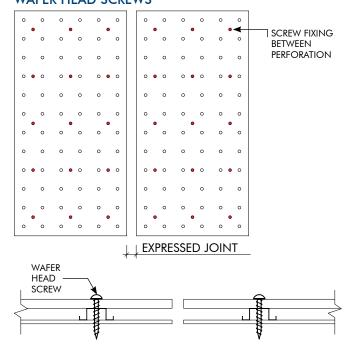


CEILING PANEL AT WALL JUNCTION BIRDS BEAK DETAIL (TYPE 5)

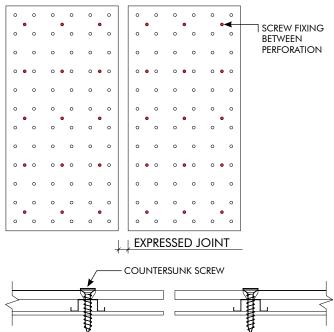


## KEY-PLY EXPOSED FIXING OPTIONS - CEILING & WALLS

### EXPOSED FACE FIXING - WAFER HEAD SCREWS

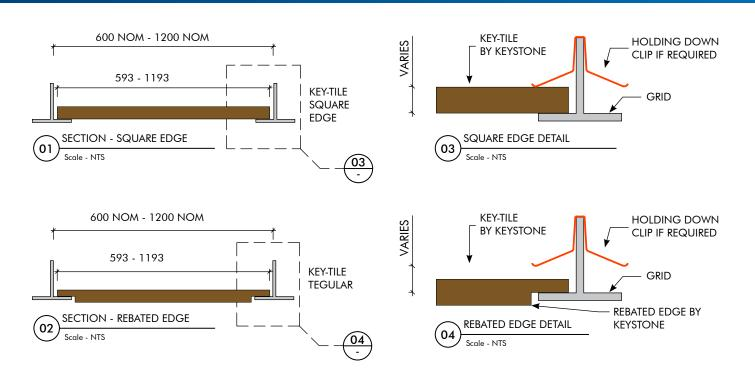


### EXPOSED FACE FIXING - COUNTERSUNK SCREWS





## KEY-PLY KEY-TILE - CEILING TILES - D.I.T.

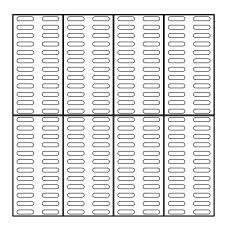


KEY-TILE				
	12mm	16mm	18mm	
1193 x 593	✓	✓	✓	
593 x 593	1	✓	✓	
Weight (Kg/m2)	Refer To Sheet Size Guide			

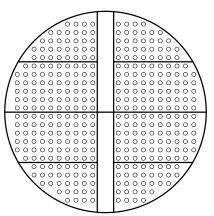


KEY-PLY
KEY-TILE-CEILING TILES-D.I.T. LAYOUT OPTIONS

#### STANDARD LAYOUT



#### **SHAPED LAYOUT**



#### **BRICK PATTERN**

	000000
00000000000	000000
000000000000000000000000000000000000000	0000
	000000
00000000	000000
	000000
000000000000000000000000000000000000000	000000
	000000

#### STANDARD LAYOUT

		000000
	/ 0	000000
	/ /	000000
	/	000000
	/	000000
	/00000	
	000000	
	000000	
	000000	
	000000	
	000000	
0000000000000		
000000000000000000000000000000000000000		
000000000000000000000000000000000000000		
000000000000		
000000000000		000000
	000000	
	000000	
000000000000		000000
000000000000		
000000000000	000000	000000
000000000000	000000	000000

## KEY-PLY PROJECTS



### SOUTH AUSTRALIA DRILL CORE LIBRARY, CLOVELLY PARK, SA











### MEMORIAL DRIVE TENNIS PRECINCT






PIMPALA PRE SCHOOL





KILDARE CATHOLIC COLLEGE



PARKES LIBRARY







Level 1, 7-8 Davis Road, Wetherill Park, NSW 2164 02 9604 8813 www.KeystoneLinings.com.au