KEY-NIRVANA






We bring Architects Imagination to Life

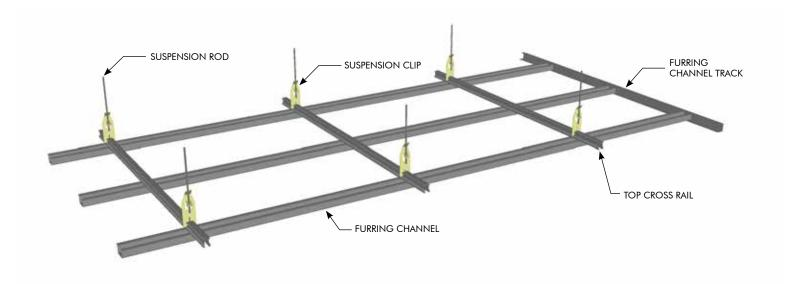
www.KeystoneLinings.com.au

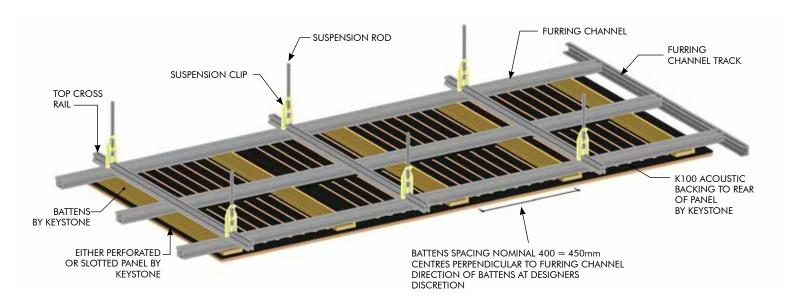


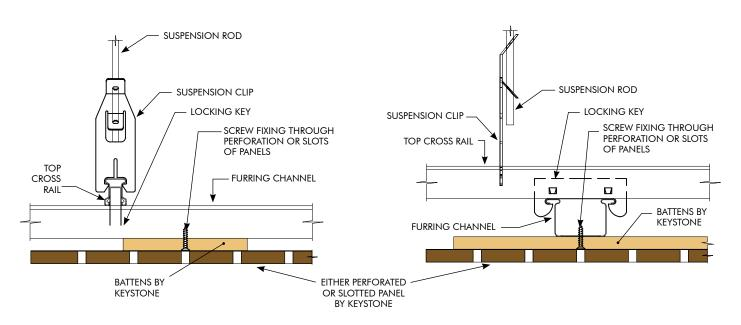


KEY-NIRVANA INSTALLATION GUIDE - CEILING



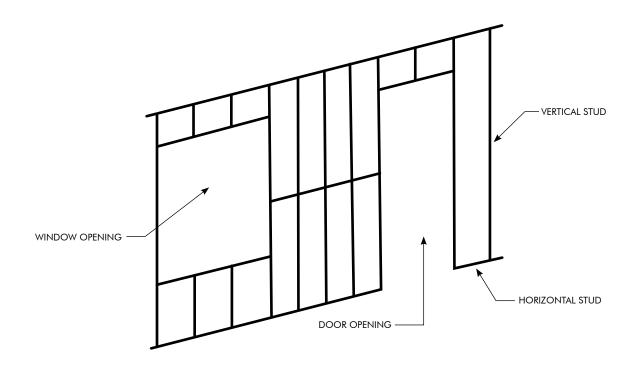


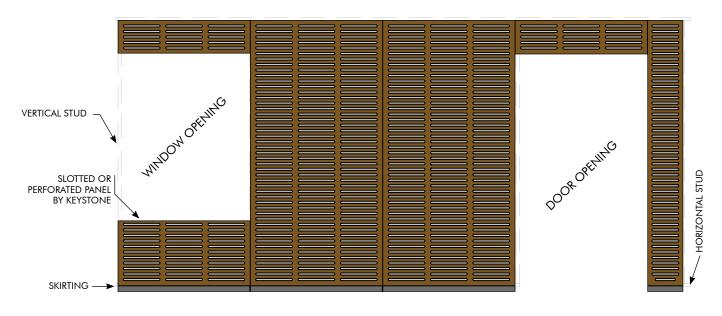


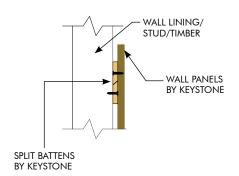


KEY-NIRVANA INSTALLATION GUIDE - WALLS

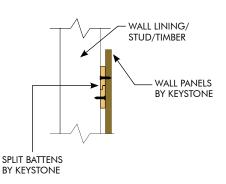




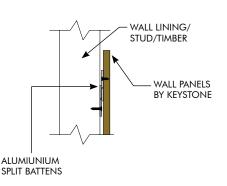




BATTENS TYPE 12M 12MM MDF BATTENS MITRED



BATTENS TYPE 12R 12MM MDF BATTENS REBATED

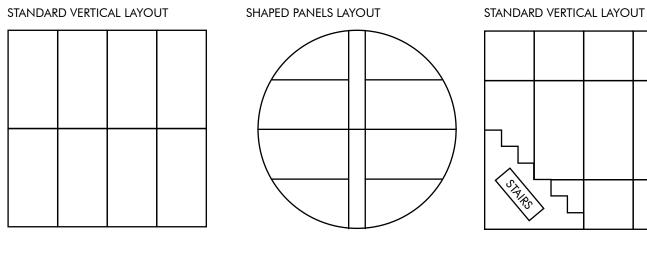


BATTENS SLIM LINE ALUMINIUM SPLIT BATTENS

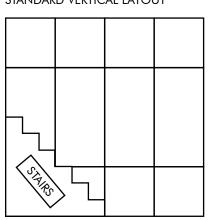



KEY-NIRVANA

PANEL LAYOUT OPTIONS - CEILING AND WALL

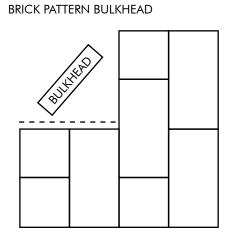


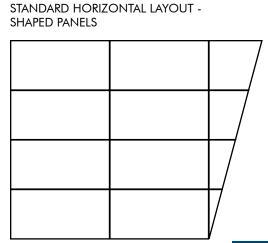
STANDARD VERTICAL





STANDARD VERTICAL





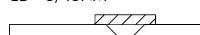


KEY-NIRVANA EDGE DETAIL AND JOINT OPTIONS

ED - 10/S ED - 15/S

- Express Joint Detail Square edge
- 50MM X 0.7MM Black Laminate Strips

ED - 3/45NM ED - 5/45NM



- 45^o Negative Mitre Detail

ED - 5/5

- 5mm Birds Beak Detail

ED - 1.5/1.5B ED - 3/3B

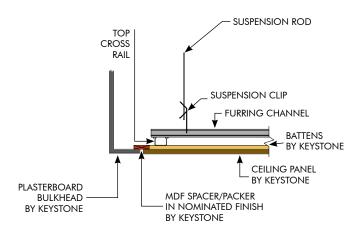
- Aluminium Joint Detail

ED - 3/1.5V ED - 6/3V

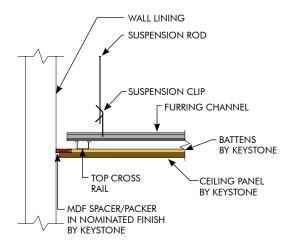
- 45^o Arris Joint Detail

KEY-NIRVANA JUNCTION OPTIONS - CEILING

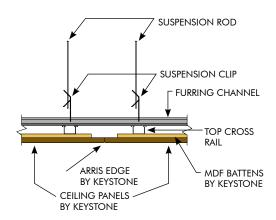


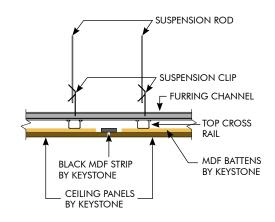


PLASTERBOARD & CEILING PANEL JUNCTION

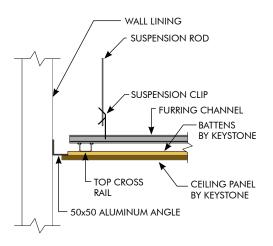


CEILING PANEL AT WALL JUNCTION (TYPE 1)
MDF SPACER/PACKER





EXPRESS JOINT DETAIL

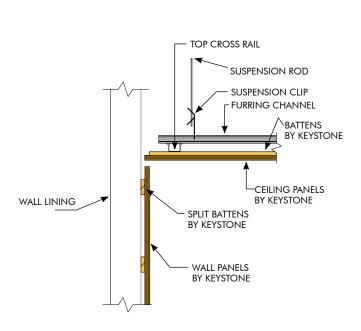


CEILING PANEL AT WALL JUNCTION (TYPE 2)
ALUMINUM ANGLE

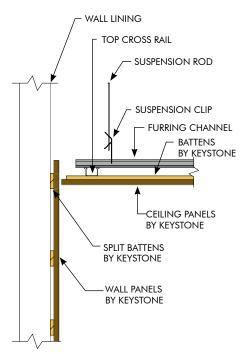
ARRISED CORNER BUTT JOINT DETAIL

KEY-NIRVANA JUNCTION OPTIONS - WALLS

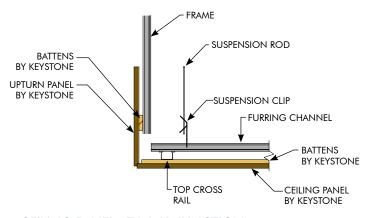




CEILING PANEL AT WALL JUNCTION (TYPE 4)



CEILING PANEL AT WALL JUNCTION (TYPE 3)

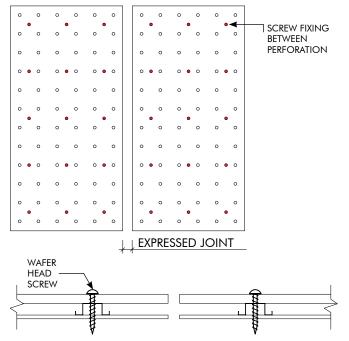


CEILING PANEL AT WALL JUNCTION BIRDS BEAK DETAIL (TYPE 5)

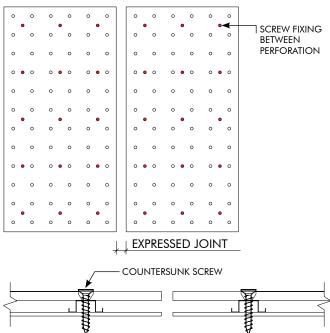


KEY-NIRVANA EXPOSED FIXING OPTIONS - CEILING & WALLS

EXPOSED FACE FIXING - WAFER HEAD SCREWS

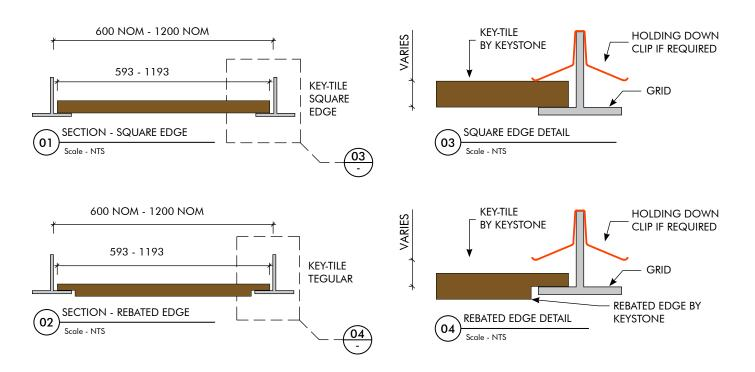


EXPOSED FACE FIXING - COUNTERSUNK SCREWS





KEY-NIRVANA KEY-TILE - CEILING TILES - D.I.T.




KEY-TILE			
	12mm	16mm	18mm
1193 x 593	✓	✓	✓
593 x 593	✓	✓	✓
Weight (Kg/m2)	9.0	11.6	13.1

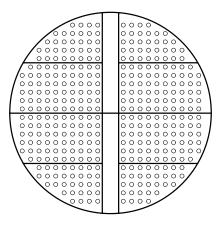


KEY-NIRVANA KEY-TILE-CEILING TILES-D.I.T. LAYOUT OPTIONS

STANDARD LAYOUT



SHAPED LAYOUT



BRICK PATTERN

	C
	00
00000000	
00000	
000000000000000000000000000000000000000	

STANDARD LAYOUT

	000000
	/ 0 0 0 0 0 0 0 0 0 0 0 0 0 0 0 0 0 0 0
0 0 0 0 0 0 0 0 0 0 0 0 0 0 0 0 0 0 0	0 0 0 0 0 0 0 0 0 0 0 0 0 0 0 0 0 0 0
0 0 0 0 0 0 0 0 0 0 0 0 0 0 0 0 0 0 0	

KEY-NIRVANA PROJECTS



303 LA TROBE STREET






CARPE DIEM HOUSEBOAT





ROYAL COMMISSION OFFICE





KEY-NIRVANA PROJECTS



CABRA COLLEGE



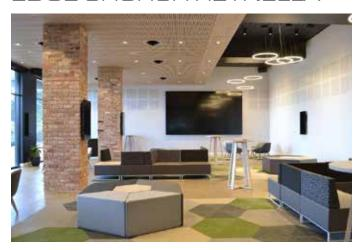


ARMADA ARNDALE SHOPPING CENTRE





EDGE CHURCH REYNELLA



THE HEIGHTS SCHOOL







Level 1, 7-8 Davis Road, Wetherill Park, NSW 2164 02 9604 8813 www.KeystoneLinings.com.au